

Specifications for probes and modules for classes 210 and 310 portables

PRESSURE / TEMPERATURE MODULE

PRESSURE



Reference	Measuring units	Measuring ranges	Accuracy*	Resolution	Compatible devices
MPR 500	Pa, mmH ₂ O, In WG, mbar, hPa, mmHg, daPa, kPa	From 0 to ±500 Pa From 2 to 28 m/s**	From -100 to +100 Pa : ±0.2% of reading ±0.8 Pa Beyond : ±0.2% of reading ±1.5 Pa	From -100 to +100 Pa : 0.1 Pa Beyond : 1 Pa	MP 210 AMI 310
MPR 2500	Pa, mmH ₂ O, In WG, mbar, hPa, mmHg, daPa, kPa	From 0 to ±2500 Pa From 2 to 60 m/s**	±0.2% of reading ±2 Pa	1 Pa	MP 210 AMI 310
MPR 10000	Pa, mmH ₂ O, In WG, mbar, hPa, mmHg, daPa, kPa	From 0 to ±10000 Pa From 4 to 100 m/s**	±0.2% of reading ±10 Pa	1 Pa	MP 210 AMI 310
MPR 500 M	mmH ₂ O, In WG, mbar, hPa, mmHg, daPa, kPa, PSI	From 0 to ±500 mbar From 9 to 100 m/s**	±0.2% of reading ±0.5 mbar	0.1 mbar	MP 210 AMI 310
MPR 2000 M	bar, In WG, mbar, hPa, mmHg, kPa, PSI	From 0 to ±2000 mbar From 18 to 100 m/s**	±0.2% of reading ±2 mbar	1 mbar	MP 210 AMI 310

• THERMOCOUPLE TEMPERATURE

Measuring units	Measuring ranges	Accuracy*	Resolution	Compatible devices	
°C, °F	K : From -200 to +1300°C J : From -100 to +750°C T : From -200 to +400°C S : From 0 to 1760°C N : From -200 to 1300°C	K, J, T, N : From -200 to 0 °C : ±0.4°C ±0.3 % of reading From 0 to 1300 °C : ±0.4°C S : ±0.6 °C	0.1 °C	MP 210 AMI 310	

Response time in pressure t_{a3} : 0.5 s

PITOT TUBE



Reference	Measuring units	Measuring ranges	Accuracy*	Resolution	Compatible devices
See associated	Air velocity : m/s, fpm, km/h, mph	From 2 à 5 m/s From 5.1 à 100 m/s	± 0.3 m/s $\pm 0.5\%$ of reading ± 0.2 m/s	0.1 m/s	MP 210
data sheet	Airflow : m ³ /h, cfm, l/s, m ³ /s	From 0 to 99999m3/h	$\pm 0.2\%$ of reading $\pm 1\%$ FS	1 m³/h	AMI 310

*All the accuracies indicated in this technical datasheet were stated in laboratory conditions, and can be guaranteed for measurements carried out in the same conditions, or carried out with calibration compensation. **According to the airflow device coefficient connected to the device.

DEBIMO MEASUREMENT WINGS




Reference	Measuring units	Measuring ranges	Accuracy*	Resolution	Compatible devices
See associated	Air velocity : m/s, fpm, km/h, mph	From 3 to 20 m/s From 21 to 100 m/s	±0.3 m/s ±1% of reading ±0.1 m/s	0.1 m/s	MP 210
data sheet	Airflow : m³/h, cfm, l/s, m³/s	From 0 to 99999m3/h	$\pm 0.2\%$ of reading $\pm 1\%$ FS	1 m³/h	AMI 310

THERMOCOUPLE MODULE



Reference	Measuring units	Measuring ranges	Accuracy*	Resolution	Compatible devices
M4TC	°C, °F	K : From -200 to +1300°C J : From -100 to +750°C T : From -200 to +400°C S : From 0 to 1760°C N : From -200 to 1300°C	K, J, T,N : From -200 to 0 °C : ±0.4°C ±0.3 % of reading From 0 to 1300 °C : ±0.4°C S : ±0.6 °C	0.1 °C	HQ 210 MP 210 VT 210 TM 210 AMI 310

U COEFFICIENT MODULE



Reference	Measuring units	Measuring ranges	Accuracy*	Resolution	Compatible devices	
MCU	°C, °F	T Thermocouple : From -20 to +80°C	±0.3°C	0.1 °C	TM 210 AMI 310	

CLIMATIC CONDITIONS MODULE




Reference	Measuring units	Measuring ranges	Accuracy*	Resolution	Compatible devices
	Temp. : °C, °F	From 0 to +50°C	±0.4%of reading ±0.3°C	0.1 °C	
	Atmospheric pressure : hPa	From 800 to 1100 hPa	±3 hPa	1 hPa	HQ 210
МСС	Hygro : %RH	From 5 to 95%RH	Accuracy (Repeatablility, linearity, Hysteresis) : ±1.8%RH (from 15°C to 25°C) Factory calibration uncertainty : ±0.88 %RH Temperature dependence : ±0.04 x (T-20) %RH (if T<15°C or T>25°C)	0.1%RH	VT 210 AMI 310

Response time $t_{_{63}}\!\!:$ hygrometry 50 s / temperature 25 s / atmospheric pressure 0,5 s.


*All the accuracies indicated in this technical datasheet were stated in laboratory conditions, and can be guaranteed for measurements carried out in the same conditions, or carried out with calibration compensation.
**Specific adjustment and calibration in option





Response time $t_{_{63}}$: air velocity and airflow 0.6 s / temperature 5 s


OMNIDIRECTIONAL TELESCOPIC PROBE



Reference	Measuring units	Measuring ranges	Accuracy*	Resolution	Compatible devices
	Air velocity : m/s, fpm, km/h	From 0.00 to 5.00 m/s	\pm 3% of reading \pm 0.05 m/s	0.01 m/s	
SOM 900	Relative humidity :%RH	From 5 to 95%RH	Accuracy (Repeatability, linearity, Hysteresis) : ±1.8%RH (from 15°C to 25°C) Factory calibration uncertainty : ±0.88 %RH Temperature dependence : ±0.04 x (T-20) %RH (if T<15°C or T>25°C)	0.1%RH	HQ 210 AMI 310
	Temperature : °C, °F	From -20 to +80°C	±0.3% of reading ±0.25°C	0.1 °C	

Response time $t_{_{\rm 63}}$: air velocity and airflow 0.6 s / temperature 5 s

Ø14 MM VANE PROBE / Ø14 MM TELESCOPIC VANE PROBE




Reference	Measuring units	Measuring ranges	Accuracy*	Resolution	Compatible devices
	Air velocity : m/s, fpm, km/h	From 0 to 3 m/s From 3.1 to 25 m/s	From 0.8 to 3 m/s : \pm 3% of reading \pm 0.1m/s From 3.1 to 25 m/s : \pm 1% of reading \pm 0.3 m/s	0.1 m/s	MP 210
SH 14 / SHT 14	Airflow : m³/h, cfm, l/s, m³/s	From 0 yo 99999 m³/h	$\pm 3\%$ of reading or $\pm 0.03^* sheath$ surface (cm²)	1 m³/h	VT 210 AMI 310
	Temperature : °C, °F	From -20 to +80°C	±0.4% of reading ±0.3°C	0.1 °C	

Response time t_{s_3} : air velocity and airflow 0.6 s / temperature 5 s.

*All the accuracies indicated in this technical datasheet were stated in laboratory conditions, and can be guaranteed for measurements carried out in the same conditions, or carried out with calibration compensation.

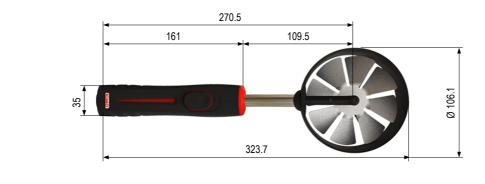
Ø70 MM VANE PROBE / Ø70 MM TELESCOPIC VANE PROBE



Reference	Measuring units	Measuring ranges	Accuracy*	Resolution	Compatible devices
	Air velocity : m/s, fpm, km/h	From -5 to 3 m/s From 3.1 to 35 m/s	From 0.4 to 3 m/s : ±3% of reading ±0.1m/s From 3.1 to 35 m/s : ±1% of reading ±0.3 m/s	0.1 m/s	
SH 70 / SHT 70 SHF 70 ¹	Airflow : m³/h, cfm, l/s, m³/s	From 0 to 99999 m³/h	$\pm 3\%$ of reading or ± 0.03 *sheath surface (cm ²)	1 m³/h	MP 210 VT 210 AMI 310
	Temperature : °C, °F	From -20 to +80°C	±0.4% of reading ±0.3°C	0.1 °C	

Response time $t_{_{63}}\text{:}$ air velocity, airflow and temperature 0.8 s.

Ø100 MM VANE PROBE / Ø100 MM TELESCOPIC VANE PROBE





Reference	Measuring units	Measuring ranges	Accuracy*	Resolution	Compatible devices
	Air velocity : m/s, fpm, km/h	From -5 to 3 m/s From 3.1 to 35 m/s	From 0.3 to 3 m/s : ±3% of reading ±0.1m/s From 3.1 to 35 m/s : ±1% of reading ±0.3 m/s	0.1 m/s	MP 210
SH 100 / SHT 100 SHF 100 ¹	Airflow : m³/h, cfm, I/s, m³/s	From 0 to 99999 m³/h	$\pm 3\%$ of reading or ± 0.03 *sheath surface (cm ²)	1 m³/h	VT 210 AMI 310
	Temperature : °C, °F	From -20 to +80°C	$\pm 0.4\%$ of reading ± 0.3 °C	0.1 °C	

Response time $t_{_{63}}$: air velocity, airflow and temperature 1 s.

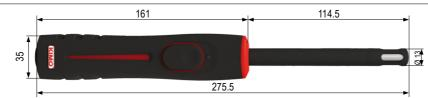
¹Radiofrequency model : maximum range between the probe and the device of 10m in free field without obstruction. *All the accuracies indicated in this technical datasheet were stated in laboratory conditions, and can be guaranteed for measurements carried out in the same conditions, or carried out with calibration compensation.

MULTIFUNCTION PROBE

	161		From 485 to 1040			
R.C.I		[§			1111	
Reference	Measuring units	Measuring ranges	Accuracy*	Resolution	Compatible devices	
	Air velocity : m/s, fpm, km/h	From 0.15 to 3 m/s From 3.1 to 30 m/s	\pm 3% of reading \pm 0.03 m/s \pm 3% of reading \pm 0.1 m/s	0.01 m/s 0.1 m/s		
SMT 900	Relative humidity :%RH	From 5 to 95%RH	Accuracy (Repeatability, linearity, Hysteresis) : ±1,8%RH (from 15°C to 25°C) Factory calibration uncertainty : ±0,88 %RH Temperature dependence : ±0.04 x (T-20) %RH (if T<15°C or T>25°C)	0.1%RH	MP 210 VT 210 AMI 310	
	Temperature : °C, °F	From -20 to +80°C	±0.3% of reading ±0.25°C	0.1 °C		

Response time t_{63} : air velocity and airflow 0.6 s / temperature 5 s


HYGROMETRY PROBE



Reference	Measuring units	Measuring ranges Accuracy*		Resolution	Compatible devices
	Relative humidity :%RH	From 3 to 98%RH	Accuracy (Repeatability, linearity, Hysteresis): ±1.5%RH (from 15°C to 25°C) Factory calibration uncertainty: ±0.88 %RH Temperature dependence: ±0.04 x (T-20) %RH (if T<15°C or T>25°C)	0.1%RH	HQ 210
SHR 110 SHRF 110 ¹	Absolute humidity : g/Kg, Kj/Kg	Depending on the r	neasuring ranges in hygrometry and temperature	0.1 g/Kg	VT 210 AMI 310
	Dew-point : °C _{td} , °F _{td} From -50 to +80°C _{td}		$\pm 0.6\%$ of reading ± 0.5 °C _{td}	0.1 °C _{td}	
	Temperature : °C, °F	From -20 to +80°C	±0.3% of reading ±0.25°C	0.1 °C	

Response time : relative humidity <10 s / temperature 7 s.

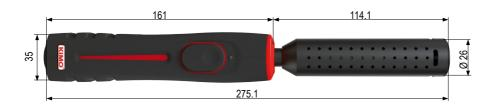
HYGROMETRY HIGH TEMPERATURE PROBE



Reference	Measuring units	Measuring ranges	Accuracy*	Resolution	Compatible devices
	Relative humidity :%RH	From 3 to 98%RH	Accuracy (Repeatability, linearity, Hysteresis) : ±1.5%RH (from 15°C to 25°C) Factory calibration uncertainty : ±0.88 %RH Temperature dependence : ±0.04 x (T-20) %RH (if T<15°C or T>25°C)	0.1%RH	HQ 210
SHR 300 SHRF 300 ¹	Absolute temperature : g/Kg, Kj/Kg	Depending on the measuring ranges in hygrometry and temperature		0.1 g/Kg	VT 210 AMI 310
	Dew-point : °C _{td} , °F _{td}	From -50 to +80°C _{td}	$\pm 0.6\%$ of reading $\pm 0.5^{\circ}C_{_{td}}$	0.1 °C _{td}	
	Temperature : °C, °F	From -40 to +180°C	±0.3% of reading ±0.25°C	0.1 °C	

Response time : relative humidity <10 s / temperature 7 s.

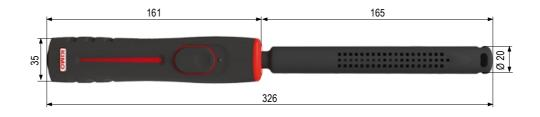
CO / TEMPERATURE PROBE



Reference	Measuring units	Measuring ranges	Accuracy*	Resolution	Compatible devices
SCO 110	Temperature : °C, °F CO : ppm	From -20 to +80°C From 0 to 200 ppm From 200 to 500 ppm	±0.3% of reading ±0.25°C ±3 ppm ±1.5% of reading	0.1 °C 0.1 ppm	HQ 210 MP 210 AMI 310

Response time t₆₃ : 10 s

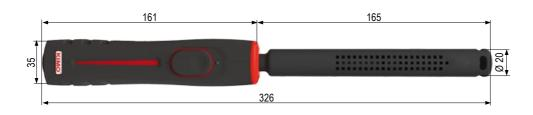
$\mathrm{CO}_{\scriptscriptstyle P} \nearrow \mathsf{TEMPERATURE} \ \mathsf{PROBE}$



Reference	Measuring units	Measuring ranges	Accuracy*	Resolution	Compatible devices
SCO 112	Temperature : °C, °F CO ₂ : ppm	From -20 to +80°C From 0 to 5000 ppm	\pm 0.3% of reading \pm 0.25°C \pm 3% of reading \pm 50 ppm	0.1 °C 1 ppm	HQ 210 AMI 310

Response time t_{63} : 30 s

$\mathrm{CO}_{_{\!\mathcal{P}}} \ / \ \mathrm{TEMPERATURE} \ / \ \mathrm{HYGROMETRY} \ \mathrm{PROBE}$




Reference	Measuring units	Measuring ranges	Accuracy*	Resolution	Compatible devices
SCOH 112	Temperature : °C, °F CO ₂ : ppm Hygrometry : %RH	From -20 to +80°C From 0 to 5000 ppm From 5 to 95%RH	± 0.3% of reading ± 0.25°C ±3% of reading ±50ppm Accuracy (Repeatability, linearity, Hysteresis): ±1,8%RH (from 15°C to 25°C) Factory calibration uncertainty : ±0,88 %RH Temperature dependence : ±0.04 x (T-20) %RH (if T<15°C or T>25°C)	0.1 °C 1 ppm 0.1%RH	HQ 210 AMI 310

Response time t₆₃ : 30 s

*All the accuracies indicated in this technical datasheet were stated in laboratory conditions, and can be guaranteed for measurements carried out in the same conditions, or carried out with calibration compensation.

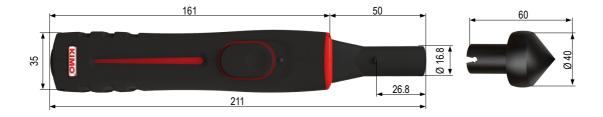
GAS LEAK PROBE



Reference	Measuring units Measuring ranges		Accuracy*	Resolution	Compatible devices
SFG 300	ppm %LEL %VOL	From 0 to 10 000 ppm (GPL : 0-1800) From 0 to 20%LEL From 0 to 1%VOL	$\pm 20\%$ of full scale	1 ppm 0.01%LEL 0.001%VOL	MP 210 AMI 310

Response time t_{63} : 10 s.

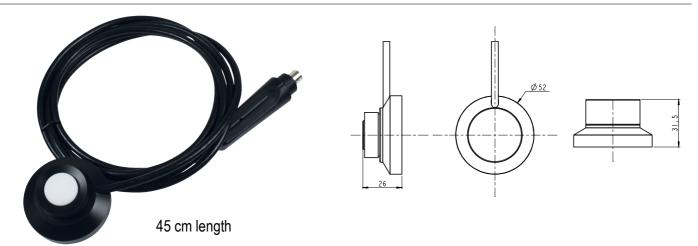
OPTICAL TACHOMETRY PROBE / TACHOMETRY CONTACT PROBE



Reference	Probe	Measuring units Measuring ranges		Accuracy*	Resolution	Compatible devices
STA	Optical	tr/min, rpm	From 60 to 10 000 tr/min From 10 001 to 60 000 tr/min	± 0.3% of reading ± 1 tr/min ± 30 tr/min	1 tr/min	MP 210 VT 210
	Contact	tr/min, rpm	From 30 to 20000 tr/min	\pm 1% of reading \pm 1 tr/min	1 tr/min	AMI 310

Response time t₆₃ : 2 s.

LIGHT PROBE



Reference	Measuring units	Measuring ranges	Accuracy*	Resolution	Compatible devices
SLU	lx, klx, fc	From 0 to 150 000 lx From 0 to 13935 fc	±2 % of reading ±3 lux	From 0 to 999.9 lx : 0.1 lx From 1000 to 9999 lx : 1 lx From 10.00 to 99.99 klx : 0.01 klx From 100.0 to 150.0 klx : 0.1 klx	HQ 210 AMI 310

Response time t_{63} : <1 s.

 CABLE

 Image: AS cm coil length 2m useful length

 Image: AS cm coil length 2m useful length 2m useful length 2m useful length

 Image: AS cm coil length 2m useful leng



www.kimo.fr

Tel: + 33. 1. 60. 06. 69. 25 - Fax: + 33. 1. 60. 06. 69. 29

EXPORT DEPARTMENT

e-mail : export@kimo.fr

Distributed by :